



ROTARY TABLES
INDEXERS
AND TRUNNIONS

# **TABLE OF CONTENTS**

Quality Manufacturing Processes	3
Interfacing Options	4
5C2 Gear-Driven Rotary Indexers	5-6
16C2 and 3J2 Gear-Driven Rotary Indexers	7-8
LP160 and LP210mm Low-Profile Rotary Tables	9-10
Direct Drive Rotaries – DD125	11
Tilting Dual-Axis Rotary Indexers Single and Multi-Spindle	12-13
All-Digital Indexer Control	16-17
Collet Closers and Tailstocks	18-19
Plate and Cube Trunnions	20-21
Workholding Options	22-24
Manual Index and Inspection Fixtures	25-26



## **QUALITY MANUFACTURING PROCESSES**

# Forkardt next-generation 5C<sup>2</sup> mechanically outmaneuvers the competition.

#### I. HOUSING

Machined and bored on a precision CNC jig boring machine for close tolerance finish dimensions. Foundry castings (made in the USA) provide vibration damping.

#### 2. SPINDLE

Spindle is finish ground on a highprecision CNC universal grinding machine. All surfaces where bearings and gears are installed are ground in the same setup for maximum accuracy.

#### 3. BEARINGS

High-load, tapered dual roller bearings are used to support heavy radial and axial loads and to provide a longer spindle life.

### 4. DOUBLE ECCENTRICS

Double eccentrics (not single) provide the finest gear mesh adjustment. Forkardt has lowered the backlash range and improved accuracy overall. Customers can perform future gear wear compensation for extended life and improved accuracy over time.

### 5. WORM DRIVE SHAFT

Hardened and ground steel worm drive shaft is standard. The process begins on a CNC lathe and the threads are finish ground on a precision thread grinder. Grind quality of AGMA class 13 is verified on a CNC gear inspection machine.

#### **INSPECTION**

Final inspection of every unit is performed using an encoder mounted directly on the spindle nose to assure final positioning accuracy and repeatability. Printout of accuracy is shipped with each unit.

## 6. ALUMINUM BRONZE WORM GEAR

A high quality worm gear system with 60:1 gear ratio allows for an efficient forward driving capability while at the same time preventing backdriving from occurring. The process begins on a high precision CNC lathe, then hobbed on a hobber:

#### **SEALING**

Forkardt has an extremely thorough seal system designed to keep coolant and contaminants out in harsh machining environments.

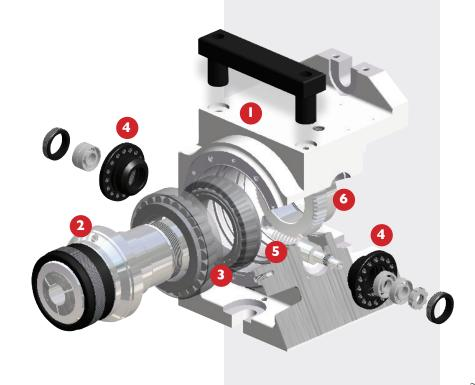
#### **MULTIPLE PART SETUPS**

Choose from dual, triple and quad units for processing multiple parts to increase output. All spindles are synchronized for aligned part orientation within .0002" (.005mm).

Curved front casting and removable handle for increased spindle clearance and better tool access.

- ±5 arc-sec repeatability
- ±30 arc-sec accuracy
- .0002" max. runout (.005mm TIR)

Robust, dual-bearing spindle for heavier radial and axial loads. 50-lb (23kg) part weight and 1000-lb (4448N) tailstock thrust per spindle is not a problem – even on a quad unit with tailstocks!



## **INTERFACING OPTIONS**



- Rotary programming lies in the machine controls acting as a 4th axis along with X.Y and Z
- Servo motor & cable must be compatible with machine
- 4th axis option & servo amplifier install available for:
  - FANUC
- Siemens
- Heidenhain
- Okuma
- Milltronics



- Rotary programming lies in the indexer controls
- Indexer controls communicate with rotary through M-code cable
- M-code cable provided with connector for indexer controls and wire terminations for machine



- Rotary programming lies in the machine controls\*
   & is sent to the indexer controls via RS-232 cable\*\*
- Indexer controls communicate with rotary through M-code cable
- M-code cable provided with connector for indexer controls & wire terminations for machine
- \* FANUC controls fully supported; others considered upon request
- \*\*RS-232 cable provided by customer; machine must communicate directly with RS-232 port

## **5C<sup>2</sup> INDEXERS**



#### **STANDARD FEATURES**

- Curved front casting and removable handle for increased spindle clearance and better tool access
- Rapid indexing speed up to 360° per second
- ±5 arc-sec Repeatability
- ±30 arc sec Accuracy
- .0002" (.005mm) maximum runout (TIR)
- Robust, dual-bearing spindle accommodates heavy axial and radial loads with the ability to run a triple or quad unit with tailstocks
- Brushless motor
- Industry compatible same spindle centerline, foot print and tool clearance as previous
   Forkardt products and other US-made brands for direct replacement
- Single, dual, triple and quad spindle configurations
- Operate with the Forkardt all-digital indexer control or interface to your machine
- Uses standard 5C collets, Sure-Grip® expanding collets, step chucks and manual jaw chucks

### **OPTIONS**

- Collet closers manual, pneumatic fail-safe through-hole and pneumatic high-force
- Tailstocks and plate trunnions
- Quill Switch for Bridgeport knee mill to automate the indexing process
- Manual drawbar for each spindle for multispindle units
- Preset tailstock and indexer combinations self-contained units mounted on a subplate for easy placement on and off the machine table to maintain factory tolerances
- · Complete array of Forkardt spindle tooling

### **Preset Tailstock & Rotary Combinations**

SINGLE: Pneumatic Tailstock with valve, Pneumatic Rotary Unit, Double Mounting Plate and Servo Control

DUAL: Two Pneumatic Tailstocks with valving, Dual-unit Pneumatic Rotary Unit, Double Mounting Plate and Indexer Control

INDEXER CONTROL PROGRA	1
Indexer Control Model	Standard Indexer Control
Storage - Number of programs/ steps	9999/500
RS-232 Interface	YES
LCD Display	multiple lines
USB 2.0 Upload/Download	YES
Baud Rate Capacity	19.2 BPS
SPINDLE	
Runout Maximum (TIR)	0.0002" (.005)
Backlash	40 arc-sec
Speed - single	0.001 to 360° per sec
- multi	0.001 to 180° per sec
Maximum RPM Rapid Min- I - single	60
- multi	30
Load Support – max. part weight	Dual Bearing 50 lb / 23 kg
Spindle Type	2 <sup>3</sup> / <sub>16</sub> – 10 threaded nose
Collets	Standard 5C
Spindle center to base	4.000" ± 0.001 (101.6 ±.0254)
POSITIONING	
Accuracy (arc-sec)	±30 arc-sec
Repeatability	±5 arc-sec
Resolution (degree)	0.001
Max Rotation/Step (degree)	9999.99
Gear Diameter	2.8" (71.1)
MOTOR	
Type (DC servo)	0.78hp / 0.58KW
Torque at Spindle	54 ft-lb / 73 Nm
Duty Cycle	90% at full speed
OPERATING SPECIFICATIONS	
Gear Ratio (worm & gear)	60:1
Operating Temp. (maximum ambient)	120°F / 49°C
Power Requirements (VAC)	115 +/- 5% @ 10 amps
Max Air Pressure using High-Force Collet Closer	120 psi / 8.3 bar
Max Air Pressure using Fail-Safe Collet Closer	85 psi / 5.8 bar
WEIGHT	
Single Indexer	55 lb / 25 kg
Dual Indexer	119 lb / 54 kg
Triple Indexer	179 lb / 81 kg
Quad Indexer	240 lb / 109 kg
Control	10 lb / 4.5 kg

## Workholding Capacities

Collets – Round (max. capacity)	1 <sup>1</sup> /16" (26.98)
Collets – Hex (max. capacity)	<sup>29</sup> / <sub>32</sub> " (23.01)
Collets – Square (max. capacity)	<sup>3</sup> /4" (19.05)
Step Chucks – Regular Depth	up to 6" (152.4)
Step Chucks – Extra Depth	up to 6" (152.4)
3-Jaw Chuck	5" (127)
3-Jaw Chuck	6" (152.4)
Sure-Grip® Expanding Collets	<sup>1</sup> /8" - 3" (3.17 - 76.2)
Fixture Plate – Spindle Mount	3" (76.2)
Fixture Plate – Spindle Mount	5" (127)
Fixture Plate – Collet Style	33/8" (85.72)
Fixture Plate – Collet Style	43/8" (111.12)
Slotted Face Plate (diameter)	7" (178)
Collet Stops for part positioning	YES

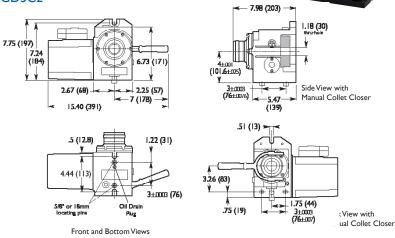
Slotted face plates can be used for "light duty" off-center work only.

## Bridgeport Knee Mill Remote Quill Switch

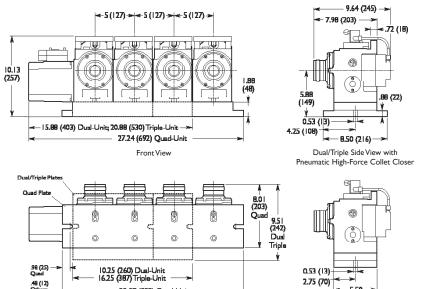
A remote quill switch is available for use with manual Bridgeport mills. When the quill handle is retracted, it touches a micro switch for automatic indexing, eliminating the need to push the start button on the servo control. Bracket and interface cable are included.



### GD5C2



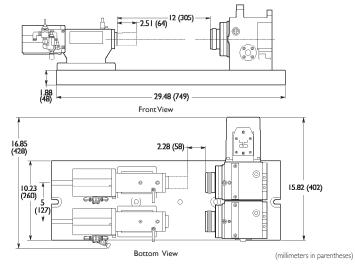
### GD5C2 02, 03 and 04



#### Preset Tailstock and Indexer

22.97 (583) Quad-Unit Bottom View

.48 (12) Others



Quad Side View with Pneumatic High-Force Collet Closer

## **16C2 AND 3J2 INDEXERS**





### **STANDARD FEATURES**

- A2-5 16C or 3J spindle accepts standard collets, Sure-Grip<sup>®</sup> expanding collets, step chucks, fixture plates and power chucks
- Typical part handling of  $5 \times 7$ " (127  $\times$  178) parts
- Rapid indexing speed up to 300° per second
- ±5 arc-sec repeatability
- ±15 arc sec accuracy
- .0002" (.005mm) maximum runout (TIR)
- Robust, dual-bearing spindle accommodates heavy axial and radial loads with the ability to run a dual or triple unit with tailstocks
- Spindle clamp eliminates slippage when performing heavy off-center drilling
- Pneumatic collet closer provides 2792-pound (1266kg) draw bar pull at 70psi
- 6" (152.4) centerline to base
- .55" (13.97) total drawbar travel suitable for 3-jaw power chucks
- Through-hole: 16C2 1.624" (41.25), 3J2 -1.75" (4.45)
- Performs spiral, arc and linear milling as well as standard indexing operations
- Single, dual and triple spindle configurations

### **OPTIONS**

- 5C adapter available for small part processing
   Order part no. CJ 00002835CA
- Tailstocks, plate and cube trunnions
- Complete array of Forkardt spindle tooling



Indexer Control Model	Enhanced Indexer Control
Storage - Number of programs/ steps	9999/500
RS-232 Interface	YES
Text Display	multiple lines
USB 2.0 Upload/Download	YES
Baud Rate Capacity	19.2 BPS
SPINDLE	
Runout Maximum (TIR)	0.0002" (.005)
Backlash	40 arc-sec
Speed - single	0.001 to 300° per sec
Maximum RPM Rapid Min- I - single	50
Load Support – max. part weight	Dual Bearing/Contact Bearing 150 lb / 68 kg
Spindle Type	A2-5
Collets	Standard 16C/Standard 3J
Spindle center to base	6.000" ± 0.001 (152.4 ±.0254)
POSITIONING	
Accuracy (arc-sec)	±15 arc-sec
Repeatability	±5 arc-sec
Resolution (degree)	0.001
Max Rotation/Step (degree)	9999.99
Gear Diameter	6.2" (71.1)
MOTOR	
Type (DC servo)	0.78hp / 0.58KW
Clamping Torque <sup>2</sup>	175 ft-lb / 237 Nm
Torque at Spindle	70 ft-lb / 95 Nm
Duty Cycle	90% at full speed
OPERATING SPECIFICATION	S
Gear Ratio (worm & gear)	60:1
Operating Temp. (maximum ambient)	120°F / 49°C
Power Requirements (VAC)	115 +/- 5% @ 10 amps
Min Air Pressure	90 psi / 5.8 bar
Max Air Pressure	120 psi / 6.9 bar (100 psi recommended)
WEIGHT	
Single Indexer	200 lb / 90.7 kg
Dual Indexer	520 lb / 235.8 kg
Triple Indexer	680 lb / 308.4 kg
Control	9.54 lb / 4.34 kg

 $Notes: \ \ I-continuous\ rotation\ available$ 

2 – maximum torque applied before slipping occurs



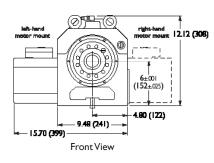
## Workholding Capacities 16C<sup>2</sup>

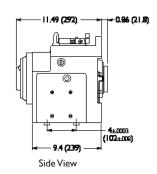
Collets – Round (max. capacity)	1 5/8" (41.27)
Collets – Hex (max. capacity)	13/32" (35.71)
Collets – Square (max. capacity)	19/64" (28.97)
Step Chucks – Regular Depth	up to 6" (152.4)
Step Chucks – Extra Depth	up to 6" (152.4)
FlexC Collet Systems	29/16" (65.00)
3-Jaw Chucks (diameter)	5", 6", 8"
Sure-Grip® Expanding Collets	
Collet Style	1/2" - 4" (12.70 - 101.6)
Spindle Style	1/8" - 4" (3.17 - 101.6)
Fixture Plates	
Spindle Mount	5 1/2" (139.70)
Spindle Mount	8 7/8" (225.42)
Collet Style	6 3/8" (161.92)
Slotted Face Plate	8.85" (225)
Slotted Face Plate	10" (254)
Collet Stops for part positioning	YES

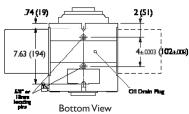
## Workholding Capacities 3J<sup>2</sup>

Collets – Round (max. capacity)	I 3/4" (44.45)
Collets – Hex (max. capacity)	1 17/32" (38.89)
Collets – Square (max. capacity)	1 1/4" (31.75)
Step Chucks – Regular Depth	up to 6" (152.4)
FlexC Collet Systems	29/16" (65.00)
3-Jaw Chucks	5", 6"
Sure-Grip® Expanding Collets	
Collet Style	1/2" - 4" (12.70 - 101.6)
Spindle Style	1/8" - 4" (3.17 - 101.6)
Fixture Plates	
Spindle Mount	5 1/2" (139.70)
Spindle Mount	8 7/8" (225.42)
Slotted Face Plate	8.85" (225)
Slotted Face Plate	10" (254)
Collet Stops for part positioning	YES

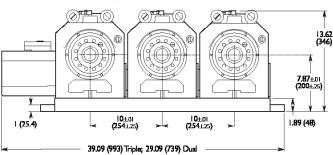
## GD16C2 and GD3J2 Dimensions







## GD16C2 02, 03, GD3J2 02 and 03



31.93 (811) Triple; 20.98 (533) Dual

Front View

Bottom View



Top view of I6C<sup>2</sup> Rotary Indexer – Configure for either left or right-hand application.

## LP160 AND LP210 INDEXERS



#### **STANDARD FEATURES**

- 160 and 210mm slotted face plates are precision ground on a grinding machine
- A2-4 (GD160LP) and A2-5 (GD210LP)
   extended-nose spindles accept collets, expanding
   collets, step chucks, manual chucks, power chucks
   and slotted face plates
- Built-in clamp to handle off-center drilling, crossaxis milling and other high-force cutting applications
- Fast clamp and release in milliseconds for increased parts-per-hour
- Hardened steel worm and hardened steel worm gear for long life and continued accuracy
- Double eccentric design for finest possible factory gear mesh
- Left- or right-hand motor mount
- Use with all-digital indexer control on most brands of machines, or as 4th-axis (FANUC, Siemens, Haas, Heidenhain)
- Extended-nose spindle design provides optimum clearance

### **OPTIONS**

- Pneumatic Collet Closer (draw bar force at 70 psi)
   GD I 60LP – I 825 lb / 828 kg
   GD 2 I 0LP – 2792 lb / I 266 kg
- GD210LP available with or without collet-ready spindle
- Tailstocks, plate and cube trunnions (GD I 60LP plate trunnion only)
- Complete array of Forkardt spindle tooling

	GD160LP	GD210LP
Indexer Control Model	Standard Ind	lexer Control
Storage - Number of programs/steps	9999/500	
RS-232 Interface	YES	
Text Display	multip	le lines
USB 2.0 Upload/Download	Y	ES
Baud Rate Capacity	19.2	BPS
SPINDLE		
Runout Max (TIR)	0.0002	" (.005)
Backlash	40 ai	rc-sec
Speed	0.001 to 2	40° per sec
Maximum RPM Rapid <sup>Min-1</sup>	4	10
Load Support max part weight	Dual Bearing 100 lb / 45 kg	Dual Bearing 220 lb / 100kg
Spindle Type	A2-4	A2-5
Table Diameter	6.299" (160)	8.267" (210)
Thru Diameter Face Plate (max)	I" or 25mm choice	2" or 50mm choice
Thru Dia. Opt. Collet Closer (max)	1.08" (27.4)	1.62" (41.27)
Width of T-slot	.44" (11.2)	.57" (14.4)
Collets	Standard 5C	Standard 16C
Spindle center to base	5.000" ± 0.001 (127 ±.0254)	6.000" ± 0.001 (152.4 ±.0254)
POSITIONING		
Accuracy	±20 arc-sec	±15 arc-sec
Repeatability	±5 a	rc-sec
Resolution (degree)	0.0	001
Max Rotation/Step (degree)	999	9.99
Gear Diameter (inch/mm)	3.7 (94)	6.2 (157)
MOTOR		
Type (DC servo)	0.78 hp / 0.58kW	2.0 hp / 1.50 kW
Clamping Torque <sup>2</sup> (pneumatic)	150 ft-lb / 203 Nm	275 ft-lb / 373 Nm
Torque at Spindle	73 ft-lb / 99 Nm	90 ft-lb / 122 Nm
Duty Cycle	90% at full speed	
OPERATING SPECIFICATIONS		
Gear Ratio (worm, gear & timing belt)	90:1	
Operating Temp. (maximum ambient)	120°F/49°C	
Power Requirements (VAC)	115 +/- 5% @ 10 amps	
Min Air Pressure	90 psi / 5.8 bar	
Max Air Pressure	120 psi / 6.9 bar (100 psi recommended)	
WEIGHT		
Rotary Table	120 lb / 57 kg	200 lb / 90.7 kg
Control	9.54 lb	/ 4.34 kg

Notes:  $I-continuous\ rotation\ available$ 

2 – maximum torque applied before slipping occurs

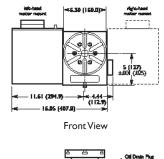
## Workholding Capacities GD160LP

Collets – Round (max. capacity)	11/16" (26.98)
Collets – Hex (max. capacity)	29/32" (23.01)
Collets – Square (max. capacity)	3/4" (19.05)
Step Chucks – Regular Depth	up to 4" (101.6)
Step Chucks – Extra Depth	up to 4" (101.6)
Sure-Grip® Expanding Collets	1/8" - 3" (3.17 - 76.2)
3-Jaw Manual Chuck	5" (127)
3-Jaw Manual Chuck	6" (152.4)
3-Jaw Sure-Grip® Power Chuck	4" (101.6)
Fixture Plate – Collet Style	33/8" (85.72)
Fixture Plate – Collet Style	43/8" (111.12)
Slotted Face Plate (diameter)	6.3" (160)
Collet Stops for part positioning	YES

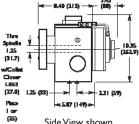
## Workholding Capacities GD210LP

Collets – Round (max. capacity)	1 5/8" (41.27)
Collets – Hex (max. capacity)	13/32" (35.71)
Collets – Square (max. capacity)	19/64" (28.97)
Step Chucks – Regular Depth	up to 6" (152.4)
Step Chucks – Extra Depth	up to 6" (152.4)
FlexC Collet Systems	29/16" (65.00)
3-Jaw Chucks (diameter)	5", 6", 8"
Sure-Grip® Expanding Collets	
Collet Style	1/2" - 4" (12.70 - 101.6)
Spindle Style	1/8" - 4" (3.17 - 101.6)
Fixture Plates	
Spindle Mount	5 1/2" (139.70)
Spindle Mount	8 7/8" (225.42)
Collet Style	6 3/8" (161.92)
Slotted Face Plate	8.26" (210)
Slotted Face Plate	8 7/8" (225.42)
Slotted Face Plate	10" (254)
Collet Stops for part positioning	YES

### GD160LP



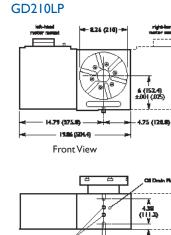
Bottom View

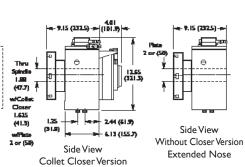


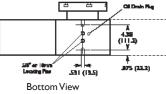
-31 (D5) t 275 (D2)

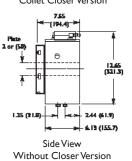
Side View shown with optional Pneumatic Collet Closer













(millimeters in parentheses)

## **DIRECT DRIVE ROTARIES — DD125**



## **Key Features**

- SUPER-PRECISION® accuracy for precision machining
- NO BACKLASH with direct spindle encoder positioning feedback
- Optional High Speed configuration for turning and grinding applications, up to 2,000 rpm
- A2-4 spindle nose/5C collet seat and pneumatic closer for versatile tooling options
- Array of spindle tooling for a total production package
- Can be used with a servo control as a stand alone unit or integrated with other controls

Spindle	
Clamping Torque (ft-lb/Nm)	175/235 *
Runout Max. (TIR)	0.0002''
Backlash (arc-sec)	0
Maximum RPM	1,000 (Optional 2,000)
Rotational Speed (degrees/sec)	0.001 to 6,000
Spindle Nose	A2-4, 5C
Collets	Standard 5C
Spindle center-to-base (inch)	5.000'' ± 0.001
Collet Closer Options Available	Yes, Pneumatic and Fail-Safe Types
Indexing	
Accuracy (arc-sec)	+/- 4 **
Repeatability (arc-sec)	+/- 2 **
Resolution (arc-sec)	± 0.0003 ***
Motor	
Rare-Earth Permanent Magnet Torque Motor	
Maximum Torque (ft-lb/Nm)	25.5/35
Continuous Air-Cooled Torque (ft-lb/Nm)	8.4/11.4
Continuous Water-Cooled Torque (ft-lb/ Nm)	15.7/21.3
Liquid Cooling Flow (gal/min - L/min)	0.5/2.0
Operating Specifications	
Duty Cycle	100% at full speed
Operating Temperature (max. ambient)	104°F/40°C
Motor Power Rating (Kw)	0.844 @ 115V
Oil Requirements	No Oil
Air Requirements	90 psi Minimum dry air for Optional Clamp
Weight	
Rotary Table (lb/kg)	162/73.5
Control (lb/kg)	9.54/4.34
Workholding	
Collets-round (max. capacity) in/mm	1-1/16''/26.98
Collets-Hex (max. capacity) in/mm	29/32''/23.01
Collets-Square (max. capacity) in/mm	3/4''/19.05
Step Chucks (max. capacity) in/mm	up to 4"/101.6
3-Jaw Chucks (diameter) in/mm	4"/101.6
Sure-Grip® Expanding Collets in/mm	1/8"-3"/3.17-76.20
Fixture Plate-Collet Style (diameter)	3-3/8''/85.72, 4-3/8''/111.12
Face Plate-Slotted (diameter) in/mm	6''/170mm
Collet Stops (part length positioning)	YES

#### Notes

- \* Max Torque applied before slipping occurs
- \*\* Accuracies can be improved with electronic compensation
- \*\*\* Dependent upon the Control System Used

## **DUAL-AXIS 5C<sup>2</sup> SYSTEMS**



## STANDARD FEATURES Single-Spindle

- 5th-axis base unit has a total 360° tilt (±180° from the 12-o'clock position)
- Units are precision aligned to the spindle center
- Two units in one quick release for separate use of indexers (do not disassemble multiple-spindle models)

## **Multi-Spindle Configurations**

- Robust dual-bearing trunnion support
- Dual pneumatic clamp system for increased rigidity
- 5" (127) spindle center-to-center
- Pneumatic collet closers
- Overall Trunnion length: dual – 32.24" (819) triple – 37.24" (946) quad – 42.25" (1073)

### **All Configurations**

- 5C threaded-nose spindle accepts standard collets, step chucks, expanding collets and jaw chucks
- Operate with indexer control boxes

   GDX5C2 will also operate as
   4th-axis connection, tilt only
- Single, dual, triple and quad spindle configurations

### **OPTIONAL FEATURES**

Multi-Spindle Configurations

- Adjustable hardware limit switches to limit travel to reduce risk of possible crash
- Two individual indexer controls can be used for operation
- Control box and 4th axis can be used for operation
- 4th and 5th axis can be used for operation
- Manual drawbar turns by hand for reduced-cost option

INDEXER CONTROL PROGRAMMING	4th-Axis 5C Spindles	Tilting 5th-Axis	
Indexer Control Model	Standard Inc	lexer Control	
Storage - Number of programs/ steps	9999	9999/500	
RS-232 Interface	Y	ES	
Text Display	multip	le lines	
USB 2.0 Upload/Download	Y	ES	
Baud Rate Capacity	19.2	2 BPS	
SPINDLE			
Runout Maximum (TIR)	0.0002	" (.005)	
Backlash	40 a	rc-sec	
Maximum RPM Rapid Min- <sup>1</sup>	30	10	
Load Support – max. part weight	Dual Bearing 17.6 lb / 8 kg	Dual Bearing	
Spindle Type	2 <sup>3</sup> / <sub>16</sub> - 10 threaded nose	A2-5	
Collets	Standard 5C	_	
Table Height at Collet Nose	12.62" (320.5)	_	
Spindle center to base	7.25" ± 0.001 (184.2 ±.0254) (90°)	7.25" ± 0.001 (184.2±.0254)	
POSITIONING			
Tilting Range	_	-180° to +180°	
Accuracy	(single) ±30 arc-sec (multi) ±60 arc-sec	±30	
Repeatability	±5 a	rc-sec	
Max Rotation/Step (degree)	9999.99	±180.00	
Minimum Increment		01	
Gear Diameter	2.8" (71.1)	6.2" (157.0)	
MOTOR			
Clamping System	_	Pneumatic	
Clamping Torque <sup>2</sup>	_	(single) 275 ft-lb /373 Nm (multi) 550 ft-lb / 745 Nm	
Min Air Pressure		/ 5.8 bar	
Max Air Pressure		00 psi recommended)	
Working Torque at Spindle	(single) 54 ft-lb / 73 Nm (multi) 34 ft-lb / 46 Nm	(210LP) 90 ft-lb / 122 Nm	
Duty Cycle	90% at f	full speed	
OPERATING SPECIFICATION	IS		
Speed Reduction Ratio	60:1	90:1	
Operating Temp. (max ambient)	104°F / 40°C		
Power Requirements (VAC)			
WEIGHT			
Single Spindle	265 lb / 120 kg		
Dual Spindle	460 lb / 208 kg		
Triple Spindle	525 lb / 238 kg		
Quad Spindle	590 lb / 268 kg		
Control – standard or enhanced	9.54 lb	/ 4.34 kg	

Notes: I – continuous rotation available

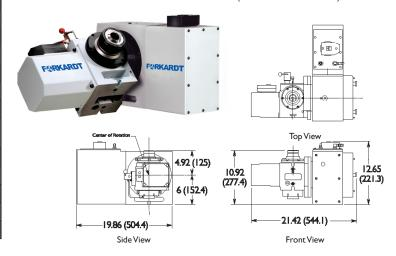
2 – maximum torque applied before slipping occurs

## Workholding Capacities

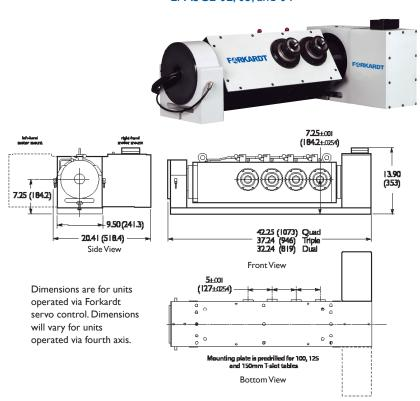
Collets – Round (max. capacity)	11/16" (26.98)
Collets – Hex (max. capacity)	29/32" (23.01)
Collets – Square (max. capacity)	3/4" (19.05)
Step Chucks – Regular Depth	up to 6" (152.4)
Step Chucks – Extra Depth	up to 6" (152.4)
3-Jaw Chuck	5" (127)
3-Jaw Chuck	6" (152.4)
Sure-Grip® Expanding Collets	1/8" - 3" (3.17 - 76.2)
Fixture Plate – Spindle Mount	3" (76.2)
Fixture Plate – Spindle Mount	5" (127)
Fixture Plate – Collet Style	33/8" (85.72)
Fixture Plate – Collet Style	43/8" (111.12)
Collet Stops for part positioning	YES

(Multi-spindle units limited by 5" (127) spindle-to-spindle centers)  $\,$ 

## LPX5C2-01CC with Collet Closers (no limit switch kit)



## LPX5C2 02, 03, and 04







## **ALL-DIGITAL INDEXER CONTROL**

The Forkardt all-digital indexer controls are current generation, easy to use and will support either brushless indexers. A multiline display reduces scrolling and user manual dependency. Connect via a standard interface cable or use the RS-232 port. Upload and download your programs via a USB 2.0 compatible memory device.



- Used with GD5C2, GD16C2, GD3J2, GD160LP and GD210LP Indexers
- Advanced G-code programming supports hardware and software limit switches and clamping
- Three additional inputs and outputs support external 24V accessories
- 120 or 240vac operation
- A nonvolatile memory retains your program even when power is turned off
- Program to rotate the spindle clockwise or counter-clockwise with step sizes from .001 to 9999.99 degrees



### Optional Handwheel

- Compact Size: 5.60 x 3.25 x 1.53"
- Detented hand wheel positions
- Two handed safe operation
- Eight foot connector cable
- Handle design for hanging
- Anti-skid rubber feet



INIDENED CONTROL DR	OCD ANAMAINIC EF ATLIBES
INDEXER CONTROL PRO	OGRAMMING FEATURES
Automatic Circle Division	You can program a step that automatically divides a circle into any number of equal parts between 2 and 999
Continuous Rotation Capable	Continuous rotation with no limit to the number of revolutions through G-code function. Speed of rotation is dependent upon duty cycle.
Stop	You can use the CYCLE STOP to feed-hold spindle movement without losing position on restart
Fast Set-Ups	All connectors are "quick-disconnect", ensuring fast and easy set-ups
Interfacing	Most CNC mills can be interfaced quickly and easily by using a spare M function which provides a switch-closer as a signal between your mill and the control
Linear & Spiral Milling	For semi fourth-axis capability
Memory	A nonvolatile memory retains your program even when power is turned off
Program Storage	Store and recall from 1 up to 9999 different programs
Programmable Parameters	You can alter many of the basic features by performing your own basic programming
Programming	Program to rotate the spindle clockwise or counter-clockwise with step sizes from .001 to 9999.99 degrees
Absolute or Incremental Programming	Up to 500 different steps can be stored in memory and each step can be repeated (looped) 999 times
RS-232 Interface	For computer control of sending and receiving programs and running RS-232 commands from machine
Resolution	Standard resolution of .001 degrees
Simple Editing	Edit a program by simply writing over existing steps, or inserting or deleting a line (or several lines) between steps, with automatic program line renumbering
Subroutines	Allows you to repeat sequences up to 999 times saving programming time and memory space
Variable Feed Rates	Variable from .001 deg/sec to 2150 deg/sec (limited by indexer model)
Zero Return	An "automatic home" position can be programmed to return the spindle to its original starting position from any point

#### **STANDARD FEATURES**

- Supports brushless motor indexers made by Forkardt and other rotary system manufacturers
- Store up to 9999 programs with up to 500 steps in each program
- Multiple line LCD display will allow you to view the program number, step number, loop count and preparatory g-code without scrolling
- Intelligent power module (drive electronics) to bring the best possible system to your machining center or knee mill
- Parameter number as well as its definition can be viewed in logical English with Parameter Help for some entries.
- Error and fault messages will be displayed to help diagnose problems
- Expanded diagnostic capabilities allow faster troubleshooting and part program debugging.
- External RS232 communication rates to 19.2bps supporting the latest speeds for sending and receiving data
- Communication parameters can be adjusted to support stop bits, data bits and different baud rates to work with different machine tool brands
- Memory is nonvolatile so that the program content is fully captured and will be maintained after power off conditions

### **CABLE MANAGEMENT OPTIONS**

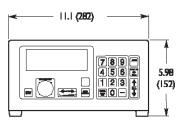
• Cable Retractor Kits are available for use with the standard 9-foot main cable(s) that attaches the rotary table to the connectors in the roof of the machining compartment - for fully integrated rotary tables only:

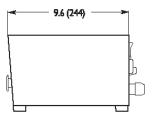
For Gear Driven Systems – Part No. CI 00030 I I CSRK For Direct-Drive Systems – Part No. RT 00030 I I CSRK

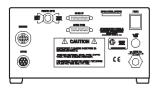
- Rectangular wall mount Cable Frame Kit is used to route cabling out through the sheet metal of the machine - for indexers operated via indexer control only: Part No. CI 001208205
- Quick-Connect CNC Cable for use with Bridgeport GX machines that have a wired rotary connection located in the power case - for indexers operated via indexer control only: Part No. CI 0003011ICQC



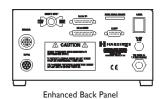
#### Standard and Enhanced Servo Control







Standard Back Panel



17

## **COLLET CLOSER & TAILSTOCK OPTIONS**

### GD5C2

Fail-Safe Collet Closers

- Spring-close, air-to-open for fail-safe operation (85psi max)
- Part remains clamped even if loss of air should occur
- Non-adjustable grip force



High-Force Collet Closers<sup>1</sup>

- Dual cylinder for greater resulting force
- Set force according to levels below the maximum allowed for the workholding system

## GD16C2, GD3J2 Pnuematic

Collet Closers

- Dual cylinder
- Set force according to levels below the maximum allowed for the workholding system
- Accepts power chucks

### GD160LP and GD210LP

Pneumatic Collet Closer

- Air open and air close actuation
- Enough stroke for power chuck use

### **GD5C2 Manual Collet Closer**

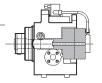
• Manual lever open and close

### Manual Drawbar

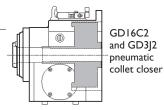
• Individual drawbar turns in by hand for low-cost option

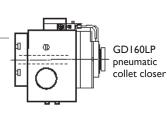


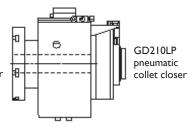
GD5C2 pneumatic fail-safe collet closer



GD5C2 pneumatic high-force collet closer 1









GD5C2 manual collet closer



for multi-spindle

All collet closers have a through-hole to accommodate through coolant, while some can accommodate long parts. Valving is included with pneumatic collet closers when purchased with indexer.

ROTARY	COLLET CLOSER	DRAWBAR FORCE @70 PSI / 4.8 BAR	THRU HOLE	STROKE	MOUNTING PLATE I
GD5C2	Manual (lever-operated)	950 lb / 431 kg	1.18" (30.00)	.125" (3.1)	N/A
GD5C2	Pneumatic Fail-Safe 2	1760 lb / 798 kg	1.08" (27.43)	.060" (1.5)	N/A
GD5C2	Pneumatic High Force	1950 lb / 885 kg	.311" (7.90)	.060" (1.5)	required
GD16C2	Pneumatic	2792 lb / 1266 kg	1.62" (41.275)	.55" (13.9)	N/A
GD3J2	Pneumatic	2792 lb / 1266 kg	1.75" (44.450)	.55" (13.9)	N/A
GD160LP	Pneumatic	1825 lb / 828 kg	1.08" (27.432)	.375" (9.5)	N/A
GD210LP	Pneumtic	2792 lb / 1266 kg	1.625" (41.30)	.55" (13.9)	N/A

Notes: I – mounting plate required for using the rotary unit in a vertical on-end position  $2-85~\mathrm{psi}$  /  $5.8~\mathrm{bar}$  maximum drawbar force for fail-safe collet closers

Forkardt tailstocks are designed to be used where extra support is needed for either workpiece or fixture holding. Workpieces that have a length-to-diameter ratio of greater than 3 to 1 are candidates for a tailstock support. This is especially true when attempting to achieve high accuracy levels. Choose from manually or pneumatically-operated tailstocks.



#### **Manual Tailstock**

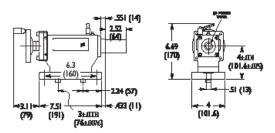
- Manually-operated quill-type tailstock with convenient hand wheel I/4-turn quill lock
- #3 Morse taper spindle
- Only live centers are recommended for use
- Base locating pins to reference and configure with any Forkardt Rotary System
- Riser plate is supplied for all rotary devices with spindle centerline above 4" (101.6)



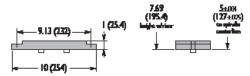
#### **Pneumatic Tailstock**

- Allows greater level of cell automation and reduces operator fatigue
- #3 Morse taper spindle
- Only live centers are recommended for use
- May be operated from a host CNC machine tool via M-code or by the operation of a convenient hand valve
- Large actuator diameter produces higher forces than competitor's brands
- Riser plate is supplied for all rotary devices with spindle centerline above 4" (101.6)
- Pneumatic valving included

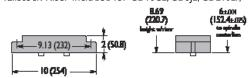
#### Manual Tailstock for GD5C2



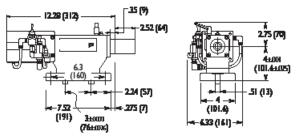
I"Tailstock Riser included for GD160LP



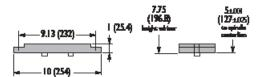
2" Tailstock Riser included for GD16C2, GD3J2, GD210LP,



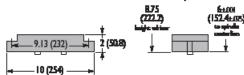
#### Pneumatic Tailstock for GD5C2



I" Tailstock Riser included for GD160LP



2" Tailstock Riser included for GD16C2,GD3J2, GD210LP



(millimeters in parentheses)

## **PLATE & CUBE TRUNNIONS**


## **STANDARD FEATURES**

- Bearing pillow block assures rigid, accurate positioning and will accommodate heavy loads
- Multiple part fixturing for increased output
- Load up a second plate to maximize cutting time
- All parts can be machined efficiently with the same tool before going to the next tool
- Plates provide two sides for fixturing, while the cube provides four sides
- 360° revolution depending on part clearance required
- Can be field installed to existing rotary units
- Plates are of blackened steel and the cube is of solid aluminum for ease of drilling and slotting according to the application requirements, either by Forkardt or by the customer
- Custom manufacturing available



- Pillow block clamp available on PTA25 and CTA25 models with clamping torque of 275 ft-lb / 373 Nm
- Rotary union in pillow block for pneumatic fixturing on the cube trunnion – part number CJ 0002483CTA
- Complete line of collet blocks available for gripping round, hex, square and odd-shaped parts using collet sizes from I C up to 35J







ROTARY DEVICE COM- PATIBILITY	PT5C 5C PLATE	PTA24 A2-4 PLATE	PTA25 A2-5 PLATE	CTA25 A2-5 CUBE
GD5C2			YES	
Centerline	4" (101.6)		NO	
Overall Length	23.80" (607)		NO	
GD160LP	YES	YES	NO	
Centerline	5" (127.0)	5" (127.0)	NO	
Overall Length	23.48 (596)	23.3 (591.8)	NO	
GD16C2	NO		YES	
Centerline	NO		6" (152.4)	6" (152.4)
Overall Length	NO		37.54" (954)	37.48" (952)
GD210LP	NO		YES	YES
Centerline	NO		6" (152.4)	6" (152.4)
Overall Length	NO		31.04" (788.3)	32.07" (814.7)



### Plate Trunnion PT5C2

- 4 x 10" (101.6 x 254) machineable area on two surfaces
- Adjustable centerline to accommodate various part heights
- Collet-style face plate draws in to the 5C spindle nose of the rotary product

#### **Plate Trunnion PTA24**

- 4 x 10" (101.6 x 254) machineable area on two surfaces
- Adjustable centerline to accommodate various part heights
- Face plate bolts on to the A2-4 spindle nose of the rotary product
- I" riser required for GD I 60LP

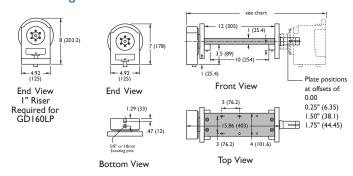
## **Plate Trunnion PTA25**

- $7 \times 16.73$ " (177.8  $\times$  425) machineable area on two surfaces
- Adjustable centerline to accommodate various part heights
- Face plate bolts on to the A2-5 spindle nose of the rotary product

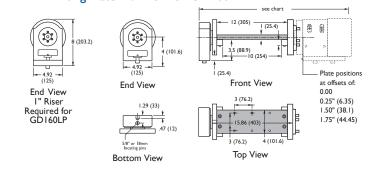
#### **Cube Trunnion CTA25**

- 18" (457mm) long solid aluminum block for four-sided machining applications
- Available in 4" and 6" cubes
- I/8" NPT ports to accommodate airactuated workholding
- Face plate bolts on to the A2-5 spindle nose of the rotary product
- Can easily be configured for highly productive 2D work

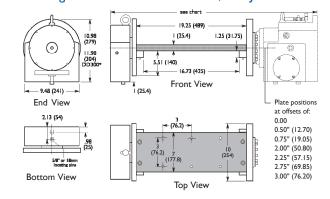
### PT5C2 Tilting Plate Trunnion for GD5C2 and GD160LP



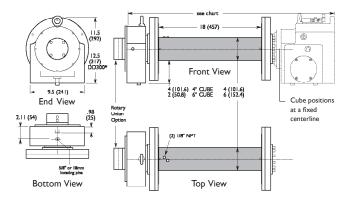
#### PTA24 Tilting Plate Trunnion for GD160LP



### PTA25 Tilting Plate Trunnion for GD16C2, GD3J2 and GD210LP



## CTA25-4IN and CTA25-6IN Tilting Cube Trunnions for GD16C2, GD3J2 and GD210LP



(millimeters in parentheses)

## **WORKHOLDING OPTIONS**



#### Hardened and Ground Collets

- Manufactured to exacting standards from special alloy steel
- Threads are heat treated and body is spring tempered to assure accuracy and durability at low cost
- Wide range of standard sizes and shapes (and some not so standard) "off-the-shelf"
- Round, hex, rectangular, square and emergency collets (ready to bore)
- 5C, 16C and 3]



### Sure-Grip® Expanding Collet Systems

- Mount directly into the collet seat of the spindle
- Solid, one-piece body and arbor combination with a minimum of parts required to expand the collet
- Expanding arbor instantly locates on center, unlike other designs
- Quick collet changeover
- Wide gripping range for each collet
- True parallel gripping with a high gripping force
- 5C, 16C and 3]



#### **Step Chucks**

- Accurately hold work up to, or larger than,
   6" (152.4) diameter
- Castings, moldings, stampings and machined parts are held rigidly and accurately
- Tubing can be held without crushing or distortion
- Regular-Depth Step Chucks are 3/8" larger in diameter than the rated size so the full capacity may be readily applied to a depth of 1/2"
- Extra-Depth Step Chucks are made so the full rated capacity may be applied to a depth of 1 1/4"

- Small closing angles available on step chucks for non-rotating use
- A step chuck closer is required for all rotating spindle applications – mounts directly on the spindle nose
- An inside taper corresponding to that on the step chuck places the closing pressure over the stepped area of the chuck, resulting in greater gripping power and accuracy
- Emergency Step Chucks are supplied with pin holes and pins in place for precision machining
- 5C, 16C and 3]

## **WORKHOLDING OPTIONS**



• Mounts on A2-5 spindle Part No. C| 00002835CA



## **Fixture Plates**

- Used to mount parts which cannot be held with a collet or jaw chuck
- Clamping method to be designed, manufactured and balanced by the customer
- Collet and spindle-mount styles available



## **Slotted Face Plates**

• Precision ground in sizes to fit all rotary units







### FlexC<sup>™</sup> Vulcanized Collet Systems

- A2-5 Spindle mount style
- .0004" (.010mm) concentricity
- Round, hex, square and emergency styles
- ±.020 (.5mm) gripping range will accommodate stock variation
- 1/4 to 29/16" 65mm capacity
- 7/32 to 15/8" 42mm capacity



#### Forkardt Power Chucks

- A wide variety of ID/OD grip power chucks are available to meet your workholding needs
- Contact your sales representative for selection



## Manual Jaw Chucks

- 5" / 6" 3-jaw and 4-jaw, 8" and 10" 3-jaw styles
- 5C threaded-nose style for GD5C2 indexer
- A2-5 spindle mount styles
- 3-law universal and 4-jaw independent

<sup>\*</sup> Linkup and/or adapter required – please specifiy indexer model. \*\* Riser Plate recommended

# **WORKHOLDING OPTIONS**

Product Description	GD5C2	GD16C2	GD3J2	GD160LP	GD210LP
Spindle	5C threaded-nose	A2-5 16C	A2-5 3J	A2-4	A2-5
42mm FlexC Collet System (Style A)	_	V42-5A01000*	V42-5A01000*	_	V42-5A01000*
42mm FlexC Collet System (Style D)	_	V42-5D00300*	V42-5D00300*	_	V42-5D00300*
42mm FlexC Collet System (Style DL)	_	V42-5DL05400*	V42-5DL05400*	_	V42-5DL05400*
65mm FlexC Collet System (Style A)	_	V65-5A01200*	V65-5A01200*	_	V65-5A01200*
65mm FlexC Collet System (Style D)	_	V65-5D00500*	V65-5D00500*	_	V65-5D00500*
65mm FlexC Collet System (Style DL)	_	V65-5DL05700*	V65-5DL05700*	_	V65-5DL05700*
4" Power Chuck	_	_	_	SCA-2000304-A24H	_
5" Power Chuck	_	SCA-2000305-A25H	SCA-2200305-A25C*	_	SCA-2000305-A25H
6" Power Chuck	_	SCA-2000306-A25H	SCA-2300306-A25C*	_	SCA-2000306-A25H
8" Power Chuck	_	SCA-2000308-A25H	O/A	_	SCA-2000308-A25H
10" Power Chuck	_	O/A	O/A	_	O/A
5"3-Jaw Universal Manual Chuck	53B-5405-HB D	53B-5405-BCA5	53B-5405-BCA5	53B-5405-BCA4	53B-5405-BCA5
5" 4-Jaw Independent Manual Chuck	54B-5405-HB D	_	_	_	_
6"3-Jaw Universal Manual Chuck	63B-5405-HB D	63B-5405-BCA5	63B-5405-BCA5	63B-5405-BCA4	63B-5405-BCA5
6"4-Jaw Independent Manual Chuck	64B-5405-HB D	64B-5405-BCA5	64B-5405-BCA5	64B-5405-BCA4	64B-5405-BCA5
8"3-Jaw A2-5 Manual Chuck	_	83A-5405-A25	83A-5405-A25	_	83A-5405-A25
10" 3-Jaw A2-5 Manual Chuck	_	13A-5405-A25	13A-5405-A25	_	13A-5405-A25
3" Spindle-mount Fixture Plate	53A-0008750-D	_	_	_	_
5" Spindle-mount Fixture Plate	55A-0008750-D	_	_	_	_
51/2" Spindle-mount Fixture Plate	_	A2-0008750-05	A2-0008750-05	_	A2-0008750-05
87/8" Spindle-mount Fixture Plate	_	A2-0008750-08	A2-0008750-08	_	A2-0008750-08
33/8" Collet-style Fixture Plate	1397-00-00	_	_	1397-00-00	_
43/8" Collet-style Fixture Plate	1399-00-00	_	_	1399-00-00	_
63/8" Collet-style Fixture Plate	_	1785-00-00	_	_	1785-00-00
210mm Slotted Face Plate (50mm thru)	_	CJ 1990200M	CJ 1990200M	_	CJ 1990200M
8.26" Slotted Face Plate (2" thru hole)	_	CJ 1990200E	CJ 1990200E	_	CJ 1990200E
170mm Slotted Face Plate (19mm thru)	_	_	_	RT 0007214A4	_
160mm Slotted Face Plate (25mm thru)	_	_	_	LI 0001990160M	_
6.229" Slotted Face Plate (I" thru hole)	_	_	_	LI 0001990160E	_
7" Slotted Face Plate (.437mm thru)	57A-0000692-D	_	_	-	_
87/8" Slotted Face Plate (.437mm thru)	_	A2 0000692-A9	A2 0000692-A9	_	A2 0000692-A9
10" Slotted Face Plate (1.5" thru hole)	_	CJ 000199020	CJ 000199020	-	CJ 000199020
12" Slotted Face Plate (2" thru hole)	_	RT 000690009**	RT 000690009	_	RT 000690009**
Spindle Adapter 16C-to-5C	_	CJ 00002835CA	_	_	CJ 00002835CA

## MANUAL INDEX & INSPECTION FIXTURES

Manual index fixtures are used in both production and toolroom environments as a low cost, quick and accurate means of holding a workpiece and performing indexing operations. The tapered or threaded-nose spindles are hardened and ground. They accept all standard 5C collets, step chucks with closers, expanding collets, Dead-Length® collets and manual jaw chucks.




MANUAL INDEXER	PART	FIGURE
HV-4 <sup>A</sup> with Plain Spindle and 24-Hole Index Plate	NUMBER HV-0000002-P4	PAGE 26
HV-4N <sup>A</sup> with Threaded-Nose Spindle and 24-Hole Index Plate	HV-0000002-D4	ı
HV-4NX <sup>A</sup> with Taper-Nose Spindle and 24-Hole Index Plate	HV-0000002-T4	I
H-4 <sup>B</sup> with 24-Hole Index Plate	HF-0000002-24	2
INDEX PLATES	PART NUMBER	FIGURE PAGE 27
INDEX PLATES  Blank Index Plate for HV Models	PART NUMBER HV-9004138	
		PAGE 27
Blank Index Plate for HV Models	HV-9004138	<b>PAGE 27</b>
Blank Index Plate for HV Models  20-Hole Index Plate for HV Models	HV-9004138 HV-0004138-2A	<b>PAGE 27</b> 3 4
Blank Index Plate for HV Models  20-Hole Index Plate for HV Models  24-Hole Index Plate for HV Models	HV-9004138 HV-0004138-2A HV-0004138-4A	3 4 5

- A Used in horizontal or vertical positions.
- B Used in horizontal position only.

### Tailstocks and Inspection Fixtures

- The SB-4 Sub-Base with the tailstocks can be used as a bench center
- The L-4 Tailstock has a hardened and ground spindle which is lever-operated with a rack and pinion
  - Spindle is spring loaded to hold the center against the workpiece
  - Position lock is provided
- The hardened and ground spindle on the T-4 Tailstock is screw fed and can be locked in any position with a hexagon clamp bolt
  - Removable keys permit the tailstocks to be applied directly to any machine table
- SB-4 Sub-Base accepts various combinations of fixtures such as the HV and H-4 series of indexing fixtures



TAILSTOCKS AND SUB-BASE	PART NUMBER	FIGURE PAGE 26
L-4 Tailstock with Rapid Movement Lever	HV-0000056	9
T-4 Tailstock with Screw Adjustment	HF-0000056	10
SB-4 Sub-Base	HV-0001996-A	Ш

## Manual Indexer Standard Features

- Choice of spindle nose
  - HV-4 plain
  - HV-4N threaded nose
  - HV-4NX taper nose
  - H-4 24-hole index plate only
- Includes 24-hole index plate
- HV models can be used horizontal or vertical

### **OPTIONAL FEATURES**

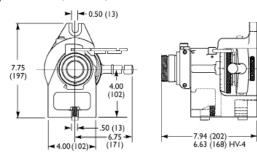
- Blank index plates
- 20-hole index plates
- 24-hole replacement index plates

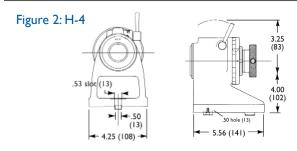
## Workholding Capacities

(threaded and taper nose indexers only)

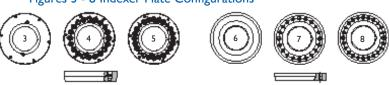
Collets – Round (max. capacity)	11/16" (26.98)
Collets – Hex (max. capacity)	29/32" (23.01)
Collets – Square (max. capacity)	3/4" (19.05)
Step Chucks – Regular Depth	up to 6" (152.4)
Step Chucks – Extra Depth	up to 6" (152.4)
3-Jaw Chuck	5" (127)
3-Jaw Chuck	6" (152.4)
Sure-Grip® Expanding Collets	1/8" - 3" (3.17 - 76.2)
Fixture Plate – Spindle Mount	3" (76.2)
Fixture Plate – Spindle Mount	5" (127)
Fixture Plate – Collet Style	33/8" (85.72)
Fixture Plate – Collet Style	43/8" (111.12)
	, ,
Slotted Face Plate (diameter)	7" (178)

Figure I: HV-4, HV-4N, HV-4NX

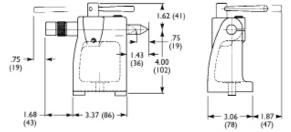


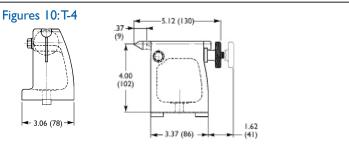


Figures 3 - 8 Indexer Plate Configurations



Figures 9: L-4





Figures II: SB-4

20.75 (527)

24.50 (622)

24.50 (622)

25.68 (17)

25.68 (17)

26.80 (17)

26.80 (17)

26.80 (17)

27.50 (13)

27.50 (13)

27.50 (13)

27.50 (13)

27.50 (13)

27.50 (13)


27.50 (14)

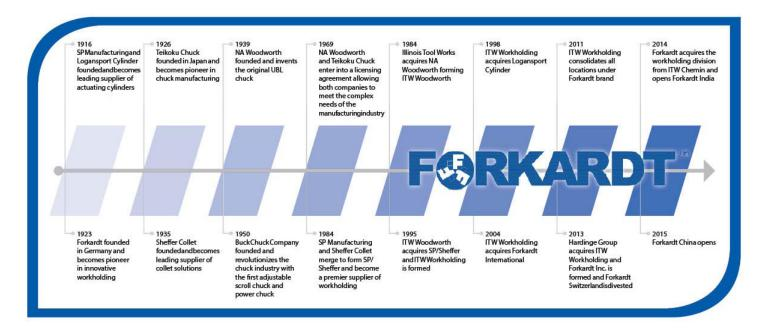
28.30 (15)

29.30 (10)

29.30 (10)

(millimeters in parentheses)

















## **FORKARDT LOCATIONS**

#### **FORKARDT USA**

2155 Traversefield Drive Traverse City, MI 49686, USA Phone: (+1) 800 544-3823 (+1) 231 995-8300 F. (+1) 231 995-8361

E. sales@forkardt.com

## **FORKARDT GMBH**

Lachenhauweg 12 D-72766 Reutlingen P. (+49) 7127 58120 F. (+49) 7127 5812-122 E. info@forkardt.com

### **FORKARDT INDIA LLP**

Plot No. 39 D.No.5-5-35 Ayyanna Ind. Park IE Prasanthnagar, Kukatpally Hyderabad - 500 072, India P. (+91) 40 400 20571 F. (+91) 40 400 20576 E. info@forkardtindia.com

### FORKARDT FRANCE S.A.R.L.

28 Avenue de Bobigny F-93135 Noisy le Sec Cédex

P. (+33) 1 4183 1240 F. (+33) 1 4840 4759

E. forkardt.france@forkardt.com

#### **FORKARDT CHINA**

Precision Machinery (Shanghai) Co Ltd 1F, #45 Building, No. 209 Taigu Road, Waigaoqiao FTZ CHINA 200131, CHINA P. (186) 21 5868 3677

P. (+86) 21 5868 3677 E. info@forkardt.cn.com

All specifications subject to change without notice. All marks indicated by  $\circledR$  and  $\intercal$  are trademarks of their respective owners. #2372N • Litho in USA ข Hardinge Inc. • January 2018

## **WWW.FORKARDT.COM**